



Health IN SCIENCE LIVES HOPE.

Understanding and Utilizing Umbrella Protocols

Friday, December 3rd, 2021



Learning Objectives:

1) Define umbrella protocol as used in chart review research and collection of clinical samples

- 2) Identify operational tools to implement an umbrella chart review protocol for a department or research group
- 3) Understand the regulations that apply to umbrella protocols

Target Audience:

Clinical Research Professionals (CRPs) at UC/H and Cincinnati Children's Hospital Medical Center (CCHMC): including Principal Investigators (PIs), Research Nurses (RNs), Critical Care Unit Nurses (RNs), Pharmacy Technicians and Regulatory Specialists.



Off-Label Disclosure Statement:

Faculty members are required to inform the audience when they are discussing off-label, unapproved uses of devices and drugs. Physicians should consult full prescribing information before using any product mentioned during this educational activity.

Learner Assurance Statement

The University of Cincinnati is committed to resolving all conflicts of interest issues that could arise as a result of prospective faculty members' significant relationships with drug or device manufacturer(s). The University of Cincinnati is committed to retaining only those speakers with financial interests that can be reconciled with the goals and educational integrity of the CME activity.

Accreditation Statement for Directly Sponsored Activity

The University of Cincinnati is accredited by the Accreditation Council for Continuing Medical Education (ACCME) to provide continuing medical education for physicians.

The University of Cincinnati designates this live activity for a maximum of 1 *AMA PRA Category 1 Credit*™. Participants should claim only the credit commensurate with the extent of their participation in the activity.

CRPs, NPs, PAs, and RNs can count activities certified for *AMA PRA Category 1 credit*™ for professional credit reporting purposes. Other healthcare professionals should inquire with their certifying or licensing boards.

Disclaimer Statement

The opinions expressed during the live activity are those of the faculty and do not necessarily represent the views of the University of Cincinnati. The information is presented for the purpose of advancing the attendees' professional development.



Speaker Disclosure:

In accordance with the ACCME Standards for Commercial Support of CME, the speakers for this course have been asked to disclose to participants the existence of any financial interest and/or relationship(s) (e.g., paid speaker, employee, paid consultant on a board and/or committee for a commercial company) that would potentially affect the objectivity of his/her presentation or whose products or services may be mentioned during their presentation. The following disclosures were made:

Planning Committee Members:

- Maria Stivers, MS, CIP; Course Director No Relevant Relationships
- Nathaniel L. Harris, BS, Course Coordinator No Relevant Relationships
- Zachary Johnson, BS No Relevant Relationships
- Brandon Armstrong, CME Program Coordinator No Relevant Relationships

Speakers:

Hilary Perez, PhD, CCRP
Clinical Research Manager
Department of Neurosurgery
University of Cincinnati

No Relevant Relationships

Mike Linke, PhD
Chair, University of Cincinnati IRB
Chair, StrokeNet Central IRB
No Relevant Relationships

OCR Announcements:



December 2021 Study of the Month #1

ADHD Study

ADHD Study for Children and Adolescents

What

The purpose of this study is to evaluate the long-term efficacy of an investigational drug for children and adolescents with ADHD for whom stimulant medications are unsuitable, intolerable, or ineffective.

Who

Children and adolescence 6-17 years of age who experience ADHD symptoms or have been diagnosed with ADHD.

Pay

Participants may receive compensation for transportation and/or time for study visits. All study visits, tests, procedures and medications will be provided at no cost to participants.

Details

For more information, visit www.ADHDleaguestudy.com or contact Emily Baltes-Thompson at 513-558-3952 or baltesec@ucmail.uc.edu.



16-20 IRB# 2019-1098

OCR Announcements:



December 2021 Study of the Month #2

Schizophrenia Study

Study for Individuals with Schizophrenia

What

Sodium benzoate is a common food additive which is being investigated as a potential treatment for schizophrenia. This outpatient study will look at the safety of sodium benzoate, and at how well it works in improving symptoms of schizophrenia when added to existing medication. Sodium benzoate is investigational because it has not been approved by the U.S. Food and Drug Administration (FDA) for this use.

When

Men and women 18-45 years old who have been diagnosed with schizophrenia for at least 2 years, are currently receiving outpatient treatment, and have not been hospitalized for schizophrenia symptoms over the last 3 months.

Pay

Participants will receive payment for time and travel up to \$600.

Details

For more information, contact Karen Tugrul, RN at 513-558-6831 or tugrulkc@ucmail.uc.edu.



HC 13-16 RES 2017-02671



OCR Announcements:





Westchester Hospital (WCH) Study review and approval

Clinical research studies at West Chester Hospital (WCH), including hospital-based clinics, must go through WCH senior leadership for approval before research begins. WCH approval is usually the last step in the UCH Research Approval Process, allowing all ancillary services to review feasibility and approve prior to WCH approval. Please note: WCH Executive Leadership meets on Mondays and Fridays. Depending on when the ancillary services approve the research impacts when it is scheduled for WCH review. The research can be approved without WCH review and approval and this site approval comes at a later date, or the WCH site can be added to the REDCap submission at a later time.



UC Health Clinical Research Orientation and Training (CRO&T)

Thursday, December 9th, 2021 9:00 am - 3:00 pm Virtual presentation

The last day of registration is EOB TODAY,

December 3rd, 2021

Special OCR Town Hall Lunch & Learn Sessions





December 16, 2021: General Clinical Research Q&A

January 20, 2022: Clinical Research Finance, Accounting, Post-Award, and Invoicing Q&A



Today's Presentation:

Understanding and Utilizing Umbrella Protocols

Hilary Perez, PhD, CCRP

Clinical Research Manager
Department of Neurosurgery
University of Cincinnati

Mike Linke, PhD

Chair, University of Cincinnati Institutional Review Board Chair, StrokeNet Central IRB

IGNAZ SEMMELWEIS AND CHILDBED FEVER

(HE ACTUALLY DID HIS OWN RESEARCH)

Elizabeth J. Kopras

Pulmonary, Critical Care & Sleep Medicine

11/05/2021

Conflicts of interest: None.



LEARNING OBJECTIVES—PARTICIPANTS WILL:

- Describe how <u>hand washing reduces illness</u> in the hospital setting
- Recognize the <u>statistical elements</u> required to compare two groups
- Explain why handwashing is one of the most effective actions you can take to reduce the spread of pathogens and prevent infections
- Historical aspects of scientific advancements, and how barriers to health care advances are still propagated in the modern world





Ignaz Semmelweis

"July 1846. Next week I will take up a position as "Herr Doktor" at the First Ward of the maternity clinic of the Vienna General Hospital."

"I was frightened when I heard about the percentage of patients who die in this clinic."

"This month not less than **36 of the 208** mothers died there, all from puerperal fever. Giving birth to a child is as dangerous as first-degree pneumonia."



28 years old



Ignaz Semmelweis—New job

"Delivery with prolonged dilation almost inevitably led to death"


"Everything was in question; everything seemed inexplicable; everything was doubtful. Only the large number of deaths was an unquestionable reality"



Puerperal Fever

Childbed fever, Maternal sepsis,
 Maternal infection, Puerperal infections

- Endometritis --inflammation of the inner lining of the uterus
- Metrophlebitis --inflammation of the veins of the uterus
- Peritonitis --inflammation of the membrane lining of the abdomen





Puerperal Fever—ICD-10

Diagnosis Code O86.4
 Pyrexia of unknown origin following delivery

• A temperature rise above 38 °C (100.4 °F) maintained over 24 hours or recurring during the period from the end of the first to the end of the 10th day after childbirth or abortion.



Puerperal Fever

- 1-2% of vaginal deliveries (2015)
- 5-13% of C-section deliveries
- 11% of pregnancy-related deaths in the US

- Microbial infections—Ureaplasma,
 Streptococcus, others
- Antibiotics

State of knowledge in 1840-50 What causes disease?

- Miasma—bad air or water
- Time of the year
- Unbalanced humours
 - Blood-letting (starting to die out in 1820s)

Top causes of death: Tuberculosis,

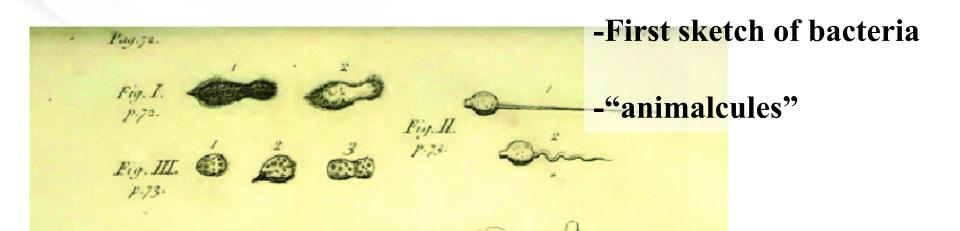
Dysentery/diarrhea, Cholera, Malaria, Typhoid
Fever, Pneumonia, Diphtheria, Scarlet Fever,
Meningitis, Whooping Cough

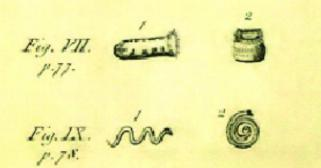
Antonie van Leeuwenhoek (1632–1723)

Bacteria

~1676

-Cloudy pepper water



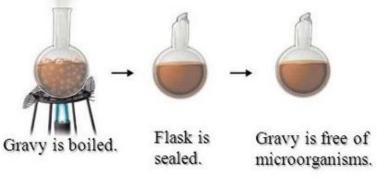




Spontaneous Generation 1786

- Living organisms arise from nonliving matter (grain =>mice)
- Lazzaro Spallanzani argued against 'spontaneous generation' theory
- But others argued that air was required for spontaneous generation, long boiling destroyed vital force







State of science in 1840's

- 1849 Louis Pasteur marries Marie Laurent
- 1862 Spontaneous generation and germ theory (used cotton)
- 1865 Saved the silk industry by heating silkworm eggs to destroy microbes
- 1879 Extend germ theory to develop vaccines for anthrax, cholera, TB, and smallpox
- 1873 Started attenuating rabies; used it in 1885

Viruses- Tobacco Mosaic Virus (TMV)

1886-- Adolf Mayer

Described tobacco mosaic disease transmission

1892-- Dmitri Ivanovsky

- Filtered out bacteria ('unculturable tiny bacterium')
- Sap remained infectious despite filter

1898--Martinus Beijerinck Contagium vivum fluidum

1935--Wendell Meredith Stanley

Crystalized virus; Nobel prize in chemistry, 1946

1958—Rosalind Franklin spent a month with Stanley

- Designed a model of TMV for the 1958 Worlds' fair
- Speculated that virus was hollow, ssRNA

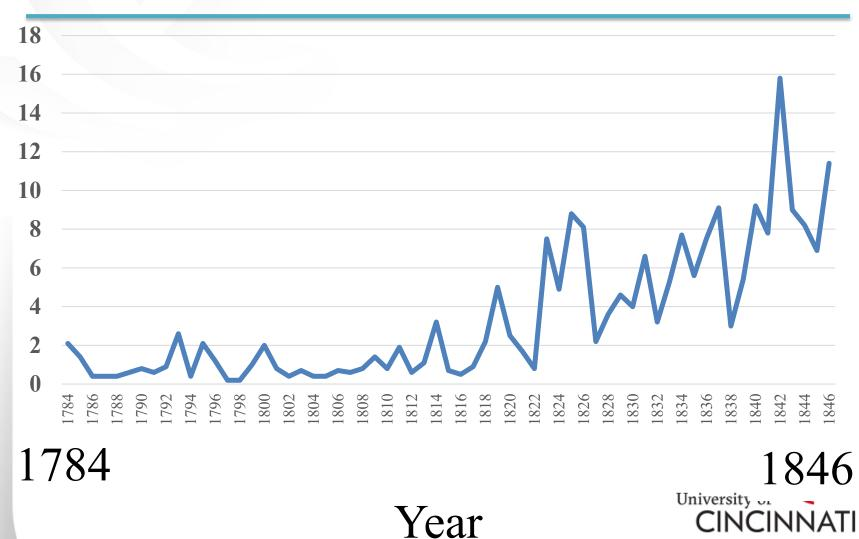
Maternity ward deaths: Hypotheses

• Using what we know, make a testable statement about cause and effect

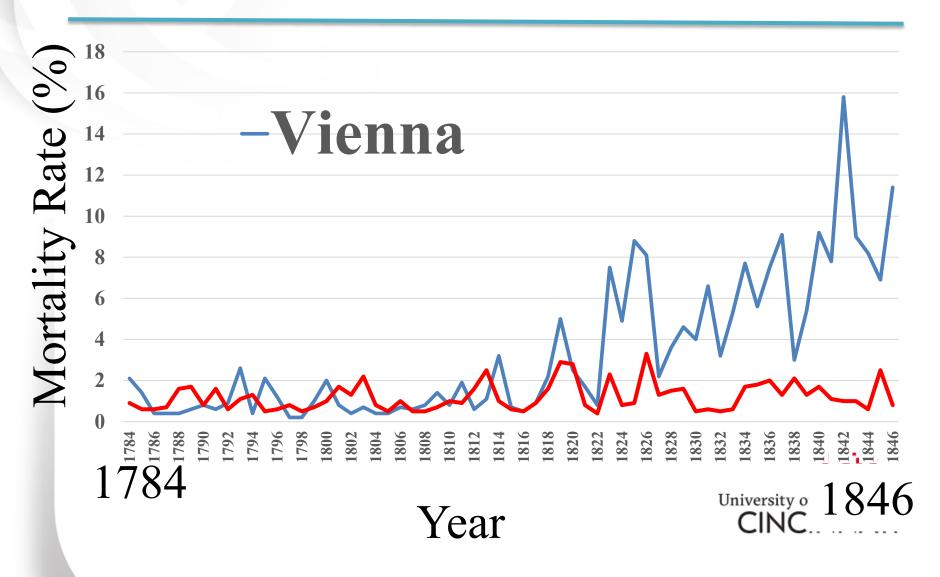
• Science—process of creating hypotheses with the <u>least bias possible</u>

1861—The Etiology, Concept, and Prophylaxis of Childbed Fever 1983 Carter translation

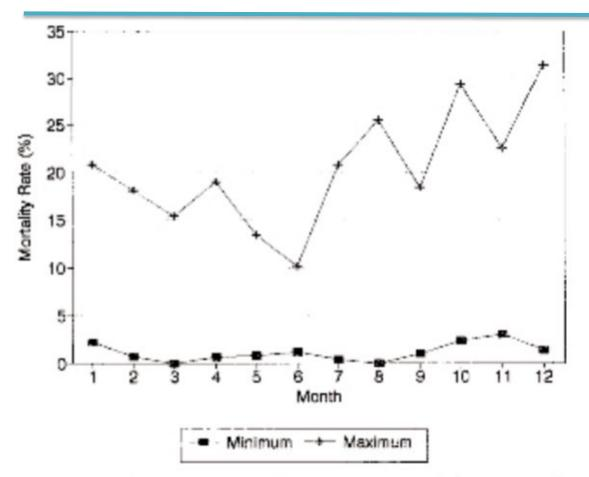




Mortality rates by year – Vienna vs. Dublin



Are deaths caused by Miasma?



Malaria Yellow fever



FIGURE 3. Extreme mortality rates by month Semmelweis used the great difference in the minimum and maximum to show that outbreaks of puerperal fever could occur in any month. The period covered is the years 1841 to 1849



1st Clinic vs 2nd Clinic

- Obstetric students
- Men

- Midwives
- Women

Sunday	Monday	Tuesday	Wednes	Thurs	Friday	Saturday
1 st	1 st	2 nd	1st	2 nd	1 st	2 nd



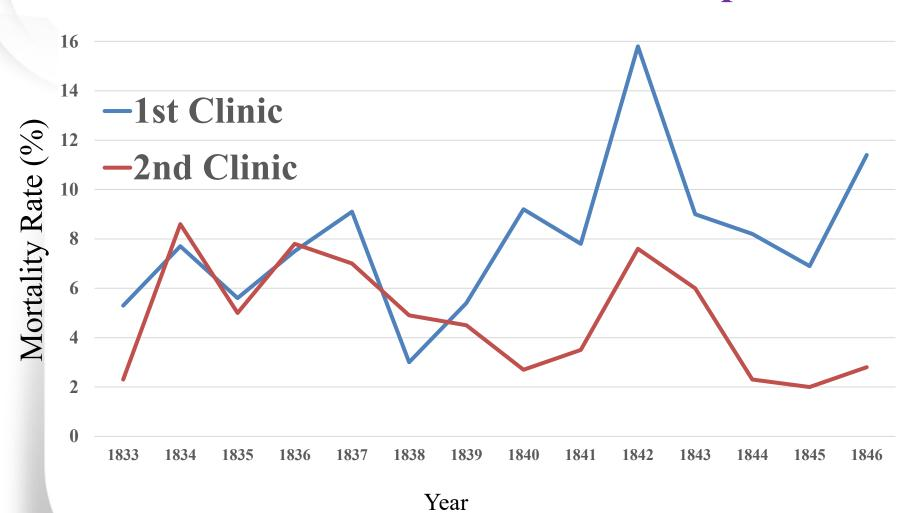
Are clinic mortality rates the same?

	First Clinic			Second Clinic		
	Births	Deaths	Rate	Births	Deaths	Rate
1841	3,036	237	7.7	2,442	86	3.5
1842	3,287	518	15.8	2,659	202	7.5
1843	3,060	274	8.9	2,739	164	5.9
1844	3,157	260	8.2	2,956	68	2.3
1845	3,492	241	6.8	3,241	66	2.03
1846	4,010	459	11.4	3,754	105	2.7
Total	20,042	1,989		17,791	691	
Avg.		199	9.92			3.38

Actually higher, because 1st clinic transfers to general hospital NAT

1st Clinic vs 2nd Clinic

₁₈1840—Male and female students separated



Overcrowding?

exist or that the second clinic must have the larger rate. [11] If overcrowding were the cause of death, mortality in the second clinic would have been larger, because the second clinic was more crowded than the first. Because of the bad reputation of the first clinic, everyone sought admission to the second clinic. For this reason, the second clinic was often unable to resume admissions at the specified time because it was impossible to accommodate new arrivals. Or if the second clinic began to admit, within a few hours it was necessary to resume admitting patients to the first clinic because the passageway was crowded with such a great number of persons awaiting admission to the second clinic. In a short time all the free places were taken. In the five years I was



Overcrowding?

2nd clinic more crowed than 1st

short time all the free places were taken. In the five years I was associated with the first clinic, not once did overcrowding make it necessary to reopen admission to the second clinic. This was true even though once each week the first clinic admitted continuously for a period of forty-eight hours. In spite of this overcrowding, the mortality rate in the second clinic was strikingly smaller.



Epidemic influences?

- Atmospheric-cosmic-terrestrial conditions
- But the atmosphere is the same for 1st and 2nd clinic

ences, the same conditions must operate with minimal variation in the second clinic. Otherwise, one is forced to the unreasonable assumption that lethal epidemic influences undergo twenty-four-hour remissions and exacerbations and that the remissions, through a series of years, have exactly coincided with admissions to the second clinic, while the exacerbations begin precisely at the time of admission to the first clinic.

CINCINNATI

Sick building syndrome?

Could contagion be 'left over' in the rooms?

morning in different arrangements. The their continues.

[13–32] One may believe that a location in which so many thousands of individuals have given birth, contracted childbed fever, and died must inevitably be so infested that the presence of childbed fever is no surprise. If this were the case, however, the mortality in the second clinic would be greater, since in the location of the second clinic, even in [Rogers Lucas Johann] Boër's times, 4 serious epidemics of puerperal fever raged. At that time, the building now occupied by the first clinic was not even built.



Patients scared to death?

government of the mot chine was not even bunt.

It has been proposed that the evil reputation of the institution, with its great annual contingent of deaths, so frightens the newly admitted patients that they become ill and die. The patients really do fear the first clinic. Frequently one must witness moving scenes in which patients, kneeling and wringing their hands, beg to be released in order to seek admission to the second clinic. Such persons have usually been admitted because they are ignorant of the reputation of the first clinic, but they soon become suspicious because of the large number of doctors present. [33] One

sees maternity patients with abnormally high pulse rates, bloated stomachs, and dry tongues (in other words, very ill with puerperal fever), still insisting only hours before death that they are perfectly healthy, because they know that treatment by the physicians is the forerunner of death. Nevertheless, I could not con-

Patients scared to death?

sicians is the forerunner of death. Nevertheless, I could not convince myself that fear was the cause of the high mortality rate in the first clinic. As a physician, I could not understand how fear, a psychological condition, could bring about such physical changes as occur in childbed fever. Moreover, it would have required a long period of time with consistently unequal mortality rates for ordinary people, who did not have access to hospital reports, to become aware that one clinic had a much greater mortality rate than the other. Fear could not account for the initial difference.

Soldiers are in fear-inducing situations and don't develop fever



Single women? Street delivery?

The high mortality was also attributed to the clinic's practice of admitting only single women in desperate circumstances. These women had been obliged throughout their pregnancies to support themselves by working hard. They were miserable and in great need, often malnourished, and may have attempted to induce miscarriages. But if these conditions constituted the cause, the mortality rate in the second clinic should have been the same, since the same type of women were admitted there.

one nunured cases.

As I have noted, women who delivered on the street contracted childbed fever at a significantly lower rate than those who delivered in the hospital. This was in spite of the less favorable conditions in which such births took place. [45] Of course, in most of these cases delivery occurred in a bed with the assistance of a midwife. Moreover, after three hours our patients were obliged to walk to their beds by way of the glass-enclosed pas-

Priest scaring patients?

Even religious practices did not escape attention. The hospital chapel was so located that when the priest was summoned to administer last rites in the second clinic, he could go directly to the room set aside for ill patients. On the other hand, when he was summoned to the first clinic he had to pass through five other rooms because the room containing ill patients was sixth in line from the chapel. According to accepted Catholic practice,

had to be summoned again. [34] One can imagine the impression that was created on the other patients when the priest came several times a day, each time accompanied by the clearly audible bell. Even to me it was very demoralizing to hear the bell hurry past my door. I groaned within for the victim who had fallen to an unknown cause. The bell was a painful admonition to seek

University of

Priest scaring patients?

mortality rates. During my first period of service, I appealed to the compassion of the servant of God and arranged for him to come by a less direct route, without bells, and without passing

through the other clinic rooms. Thus, no one outside the room containing the ill patients knew of the priest's presence. The two clinics were made identical in this respect as well, but the mortality rate was unaffected.

The first intervention that is mentioned



Modesty? Presence of men?

It had also been suggested that the mortality rate in the first clinic resulted from the offense to modesty incurred through the presence of males at delivery. As those familiar with the Viennese maternity hospital realize, patients are troubled by fear but not by offended modesty. Moreover, it is not clear how this offended modesty would bring about the exudative mortal processes of the disease.

Looking for the mechanism of disease



Conception?

proposed as causes of children teres.

Recent investigators blame the disease on the most remote of all possible causes—conception itself. Supposedly, the penetration of sperm occasions a manifold series of alterations, including partially unknown changes in the blood. But I suspect that I am not misinformed in claiming that those who delivered in the second clinic must also have conceived. What is the origin, then,



Rough handling?

It had also been proposed that the high mortality rate in the first clinic resulted from the obstetricians examining the patients in a rougher manner than did the student midwives. [35] If inserting the finger, however roughly, into the vagina and to the adjacent parts of the uterus—already widened and extended by pregnancy—was sufficient to cause damages leading to so horrible a condition, then surely the passage of the baby's body through the birth canal must cause damage so much worse that every birth would end in the death of the mother.

- Mechanism
- True difference between 1st and 2nd clinic
- Could blame foreign students

Rough handling?

- Reduced # of male examiners
- Reduced # of exams

Got rid of foreigners

their examinations. [49] As a result of this opinion the number of students was reduced from forty-two to twenty. Foreigners were almost entirely excluded, and examinations were reduced to a minimum. The mortality rate did decline significantly in December 1846, and in January, February, and March of 1847. But in spite of these measures, fifty-seven patients died in April and thirty-six more in May. This demonstrated to everyone that the view was groundless. To further the reader's understanding,

Why would patients of medical students have higher mortality rates?

- Professor Jakob Kolletschka died from a minor injury incurred while dissecting a corpse
- Babies also die from fever, along with mothers
- Vienna hospital death rates rose with trainee access to autopsies—
 - Decaying animal organic matter
 - Cadaverous and ichorous particles

University of

Why would patients of medical students have higher mortality rates?

Nature and property of materials

• Doctrine of signatures

• So, it made sense that dead tissue could make other tissue dead



I'm brain

Cadaverous particles?

Death rate and anatomy classes

	Before Separation of Clinic		
	Births	Deaths	Rate
Before pathological anatomy	71,395	897	1.25
After pathological anatomy	28,429	1,509	5.30



Hand washing with chlorine

- 1774—Carl Wilhelm Scheele isolated
- 1785—Claude Berthollet bleached fabrics
- 1820—Antoine Germain Labarraque used to combat putrefaction in animal processing
 - Disinfected latrines
 - Clean stables
 - Blackleg in cattle



Hand washing with chlorine

Death rate = 3.57 (1st clinic) 3.06 (2nd clinic)

	After Separation of Clinics					
	First Clinic			Second Clinic		
	Births	Deaths	Rate	Births	Deaths	Rate
Male and female students						
Equally divided between						
clinics	23,059	1,505	6.56	13,097	731	5.58
Students divided by sex,					333000	
before chlorine washings	20,042	1,989	9.92	17,791	691	3.38
After chlorine washings	47,938	1,712	3.57	40,770	1,248	3.06
Total	91,043	5,206	PARTITION OF	71,656	2,670	
Avg.			5.71	2000000	1200000	3.72

CINCINNATI

Hand washing with chlorine

Dublin = 1.84%

Vienna = 2.06%

				Chlorine Washings Used in Physicians' Clinic		
1847	1,703	47	2.75	3,490	176	5.00
1848	1,816	35	1.92	3,556	45	1.27
1849	2,063	38	1.84	3,858	103	2.06





Professional response

- Physicians are not to blame
- Gentlemen's hands are not dirty
- Lots of really bad statistics
 - Letters claiming childbed fever rates were not bad in other hospitals, but data did not agree

Political situation

- 1848 Hungarian revolution
- Semmelweis's superior, Prof. Johann Klein, was a conservative Austrian
- Semmelweis application denied
- left Vienna because he was "unable to endure further frustrations in dealing with the Viennese medical establishment"

After Vienna 1850-1857

• Unpaid position in a small hospital in Pest (Budapest, Hungary)

• First evening, told that childbed fever was raging, but no anatomy classes, so he was wrong



1850-1857 Szent Rókus Hospital

contaminated by decaying animal-organic matter,

On the following morning, in order to convince myself, I visited the maternity hospital. There I found a corpse, not yet removed, of a person who had just died of puerperal fever, another patient in severe agony, and four others seriously ill with the disease. The other persons present were not maternity patients but suffered from various disorders. [82] Thus the unhealthy condition of the maternity patients was clearly established, but this did not contradict but rather confirmed my opinion on the origin of childbed fever. Closer inspection disclosed that the obstetrical ward was not independent but was assigned to a surgical ward. The head physician of obstetrics was simultaneously a head surgeon and a juridical anatomist. Moreover, lacking a coroner, the various division physicians were obliged to perform autopsies. The head physician first visited the surgical wards and then the maternity ward. Thus, while the obstetrical ward of the St. Rochus Hospital had no student examiners whose hands were contaminated with decaying animal-organic matter, the head physician and the other physicians assigned to him, having visited the surgical ward, did examine with contaminated hands.



1850-1857 Szent Rókus Hospital

- Starting hand washing
- Separated surgery and maternity
- 1856--Childhood fever deaths = 0.84\%!!
- 1857—death rate increased
 Linens were not washed
- Ede Flórián Birly, U. of Pest director, puerperal fever due to uncleanliness of the bowel
- Purging was the preferred treatment

1857 --- Got Married!



Wedding portraits of Ignaz Semmelweis and Mária Weidenhofer (1857) Wikipedia



1861 - Publishes 'Etiology'

- Thought that his previous work should have proved his hypothesis
- Quiet for four years
- "Experience teaches otherwise"

[274] This much was public from the beginning. One would have assumed that for scientists, whose purpose is saving lives, such indications would have been sufficient to warrant serious reflection, especially concerning a disease that everyone agrees is so horrible. One would believe that the clarity of things would have made the truth apparent to everyone and that they would have behaved accordingly. Experience teaches otherwise. Most

1861 – Publishes 'Etiology, Concept, and Prophylaxis of Childbed Fever

have behaved accordingly. Experience teaches medical lecture halls continue to resound wit demic childbed fever and with discourses aga Ever new generations of infectors are thereby life, and it remains to be seen when the last vill midwife will infect for the last time. The med the last twelve years continues to swell with reepidemics, and in 1854 in Vienna, the birthple 400 maternity patients died from childbed fever. in published medical works my teachings are either ignored or attacked. The medical faculty at Würzburg awarded a prize to a monograph written in 1859 in which my teachings were rejected. I will cite

Whole section of "Etiology" devoted to refuting publications refuting his work.

4TI

1861 – Post 'Etiology'

- Began to denounce prominent European obstetricians as irresponsible murderers
- Drunk and disorderly
- Suggested Alzheimer's or syphilis
- Friend and colleague (von Hebra) invited him to 'visit' a new institute
- Semmelweis tried to escape.
- May have been beaten and injured



1865—Epilogue

- Semmelweis put in straight jacket
- Doused with cold water; Laxatives
- Infected wound died two weeks later; 47yo
- Death not mentioned at Hungarian Association of Physicians and Natural Scientists
- Pest University maternity clinic mortality rate went from 1% to 6%

Handwashing proponents

- 1843—Oliver Wendell Holmes, Sr: Physicians with unwashed hands were responsible for transmitting puerperal fever
- Leading Philadelphia obstetrician, Charles D. Meigs declared that any practitioner who met with epidemic cases of puerperal fever was simply "unlucky."
- 1856 -- A Manuel of the Practice of Medicine, George Hilaro Barlow
 - The influence of cadaverous matter in produceing puerperal fever, and the efficacy of chlorine as a disinfectant, ar remarkably shown in the experiences of the Lyingrin of CINCINNAT

Why is handwashing important?

- Health-care associated infections
- Nosocomial infections
- ~2,000,000 every year*
- ~99,000 Americans die every year*



Hand Hygiene--Compliance

MICU August 2020: **85%**

MICU August 2021: 50%

HHC %	Intervention	HHC %
49	Broad-scaled educational efforts (1)	81
43	Light-guided nudging (2)	55
64	Data-driven performance feedback (2)	80
49	Interventional handwashing campaign (3)	75
13.2	Hospital acquired infections	9



¹⁾ Kielar J Prev Med Hyg. 2021; 2) Iversen AM Am J Infect Control. 2021;

³⁾ Gutierrez J Glob Infect Dis. 2021;

ORIGINAL ARTICLE

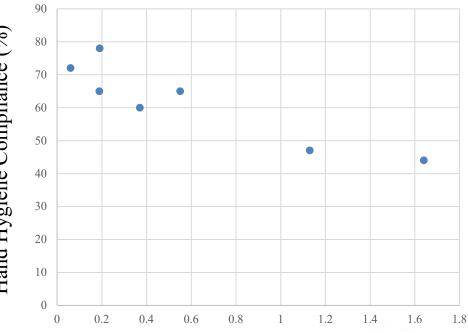
Healthcare-associated *Clostridium difficile* infection: role of correct hand hygiene in cross-infection control

R. Ragusa¹, G. Giorgianni², L. Lupo³, A. Sciacca⁴, S. Rametta², M. La Verde², S. Mulè², M. Marranzano^{2,3}

¹ Clinical Directorate, University Hospital "G. Rodolico" Catania, Italy; ² School of Specialization in Hygiene University of Catania, Italy; ³ Department of Medical, Surgical and Advanced Sciences, University of Catania, Italy; ⁴ Microbiological Laboratory A.O.U. Policlinico V. Emanuele, Catania, Italy

Area	Incidence / 10000 patient- days	Compliance (%)
General Medicine area 2016 55 1.64 823 44	1.64	44
General Medicine area 2015	1.13	47
Intensive care unit 2016 3 0.37 457 60	0.37	60
Surgical area 2016 10 0.189 840 65	0.189	65
Paediatric area 2016 38 0.55 830 65	0.55	65
Surgical area 2015 4 0.06 840 72	0.06	72
Paediatric area 2015 8 0.19 828 78	0.19	78





Incidence C diff / 10000 patient-days

CINCINNATI

Childbed fever is still with us

Social Science & Medicine 272 (2021) 113543



Contents lists available at ScienceDirect

Social Science & Medicine

journal homepage: http://www.elsevier.com/locate/socscimed

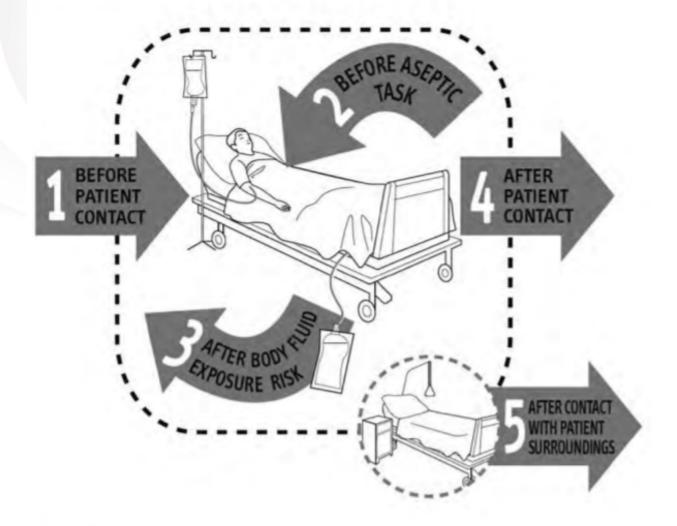
Understanding infection prevention behaviour in maternity wards: A mixed-methods analysis of hand hygiene in Zanzibar

Mícheál de Barra ^{a,b,*}, Giorgia Gon ^c, Susannah Woodd ^c, Wendy J. Graham ^{a,c}, Marijn de Bruin ^{a,d}, Catherine Kahabuka ^e, A. Jess Williams ^{a,f}, Khadidja Konate ¹, Said M. Ali ^g, Rukaiya Said ^h, Loveday Penn-Kekana ^c

2 University of Abandson UV



Your 5 moments for HAND HYGIENE*



World Health
Organization
(WHO): WHO
Guidelines on Hand
Hygiene in Health
Care (Advanced
Draft): A Summary.
Geneva,
Switzerland: WHO,

2006.







The Joint Commission standards require that health care organizations to:

- •implement a hand hygiene program based on regulations, Centers for Medicare & Medicaid Services (CMS) requirements (if deemed), manufacturer instructions and evidence-based guidelines (either Centers for Disease Control and Prevention or World Health Organization)
- •identify opportunities to improve compliance with hand hygiene
- •set goals to improve compliance based on identified priorities
- •monitor compliance with the hand hygiene program and progress toward goals
- •improve results through appropriate actions




Handwashing Experiment

- <u>Materials:</u> slices of bread or apples; plastic bags or jars; marker to label; gloves; time
- Using gloves, put one slice in container (control)
- Handle after regular activities
- Handle after washing with soap and water
- Handle after using hand sanitizer
- Wipe on commonly used equipment
- Put each slice in a plastic bag or jar; wait



Bread Experiment Results | Jaralee Annice Metcalf



Untouched

Dirty hands

Soap and water

Hand Sanitizer

Wiped on Chromebook



IGNAZ SEMMELWEIS

The ETIOLOGY, CONCEPT, and PROPHYLAXIS of CHILDBED FEVER

Translated by K. CODELL CARTER

https://archive.org/projects/

- Carter's version is abridged
- Deletes many data tables, animal experiments

Die Aetiologie, der Begriff

unc

die Prophylaxis

des

Kindbettfiebers.

Von

Ignaz Philipp Semmelweis,

Dr der Medicin und Chirurgie, Magister der Geburtshilfe, o. ö. Professor der theoretischen und practischen Geburtshilfe an der kön, ung. Universität zu Pest



Semmelweis Reflex / Effect

 The reflex-like tendency to reject new evidence or new knowledge because it contradicts established norms, beliefs, or paradigms

 Illustrates 'invincible social power of false truths' (Tomas Szasz)



Epilogue

[537] I do not undertake these polemics because of pugnaciousness. My four years of silence prove this. Given the opposition to my beliefs, however, the unbiased reader will agree not only that the time for silence is past but also that I have the right and obligation to engage in these polemics.

When, with my current convictions, I look into the past, I can endure the miseries to which I have been subjected only by looking at the same time into the future; I see a time when only cases of self-infection will occur in the maternity hospitals of the world. In comparison with the great numbers thus to be saved in the future, the number of patients saved by my students and by me is insignificant. If I am not allowed to see this fortunate time with my own eyes, therefore, my death will nevertheless be brightened by the conviction that sooner or later this time will inevitably arrive.